

Exam : 9L0-827

Title : Logic Pro 9 Level One End User Exam

Version : Demo

1. Which actions allow you to open the Edit Marker dialog for a sequence marker?

(Select all that apply)

- A. Command-double-click the marker.
- B. With the playhead on the marker, press M.
- C. Control-click the marker.

Answer: A, B

2.Which keyboard shortcut allows you to view the entire sequence within the Timeline Window.?

- A. Command-Z
- B. Control-Z
- C. Option-Z
- D. Shift-Z
- Answer: D


3.HOTSPOT

In the Log and Transfer window below, click the icon that allows you to choose the Apple ProRes format for converting AVCHD footage.

100			179 400	a Transfer	and the second se	
Callent ((B) % (++)	100000735	C18 +1	(1 00-00-0000
Name	Volume	Media Mart	Media Duration	No. of Concession, Name	and the second	1203.1
C Che #1	ANOIO	00.00-38-03	90.0007.15	Break and	and the second sec	D. D.
C Clip #2	BUCH AVOID	00 00 00 00	00.00.07,25		1	
Cip #5	AVOID	00.00.00.00	80.0009.00			E.V.
0 00 44	AVOID	00:00:00:00	99:0033:00		BEDFORD	
O Dars	AVOID	09-00-00.00	00.00157.00	1		10.0
O Ce N	AVOID	00:00:00:00	00-0010.25	A STREET	States 1	
						Contra 1
						2. or
				-	PADAA	
					Contract and the street of the	
					= Add City to Queue	(1)
				-	(Angeing Muser Settings)	
10 - 0 - W	Langer Linders and	in Frankel CA	Ad Selector to Gener)	Rame Preset: Aure		
				Real AvCHD		+ (8+)
(A) Lasses 2 Project T view second - Mile				Che Name Cop ri		1.00
				Transfer Au. Old.13		
				Name -		+)(0)
Drag media hare.				Shad,/Take		1+) (0)
				Angle		[+] (#F
				Lag North		100m
				and the second s		
(i) - 0 (A)	Automatic Tran	Ar I h	nial free lance 149.3 Ch			
and a state	- Contraction of the second		Service Stream Internet			


Answer: Pending

4. Which tool would perform the Before/After edit scenario shown above with the least amount of clicks or keystrokes?



```
Answer: A
```

5.Which tool would perform the Before/After edit scenario shown above with the least amount of clicks or keystrokes? (NOTE: Two edit points changed simultaneously.)



- D. Slip
- Answer: C

6.HOTSPOT

	01.00.12.00	01003800 01002400
• (v) a #	I rotations	performan
• v1 (v1) a @ • • • • • •	_SA_favorite behavior	

In the image below, click the icon that allows you to make a Lift edit, as shown above.



Answer: Pending

7.HOTSPOT


In the image below, click the Solo button for A3.



Answer: Pending

8.HOTSPOT

In the image below, click the icon that allows you to display Title Safe.



Answer: Pending

9. Which overlay displayed below indicates the Canvas playhead is parked at the end of a sequence?



- B. Option B
- C. Option C
- D. Option D
- E. Option E
- Answer: C

10. Which reconnect option allows you to manually navigate to a source media file?

A. Batch

- B. Forget
- C. Locate
- D. Search

Answer: C